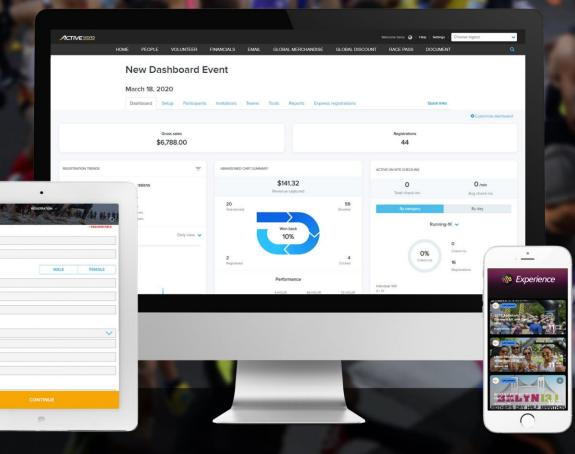
# 

Product Release Notes for ACTIVEWorks – April 8, 2020



### **Table of Contents**

Virtual events.....

.....2

# **Virtual events**

Virtual events give participants the freedom to run a race at a time and location of their choice, so reducing participant-to-participant contact. Participants time themselves and then submit their finish time and proof of time and distance (such as a screenshot of their timing app or GPS watch) on ACTIVE Results.

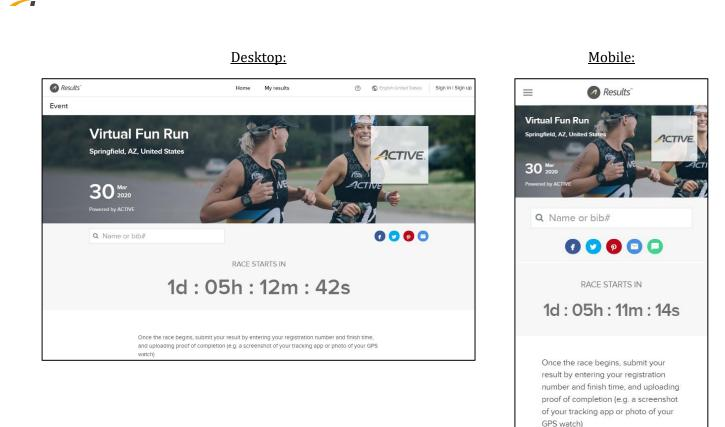
For event organizers, the benefits of virtual events include:

- Continuity of events during times when mass gatherings are not possible.
- No site costs.
- Reduced staffing requirements (no timers or on-site staff required).
- Lower cancellation risk.

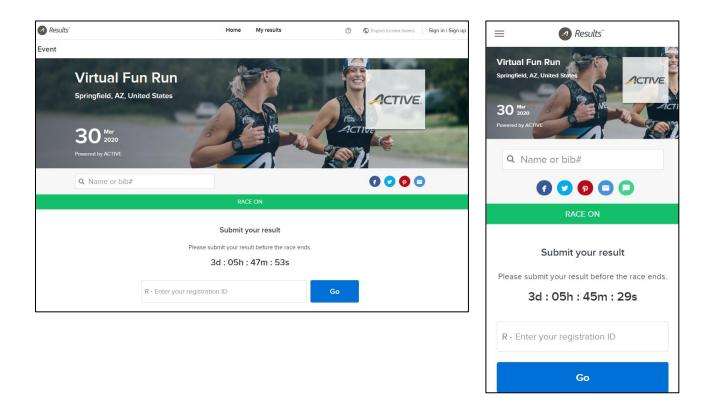
You can configure an **Endurance event** to be a virtual event by enabling the **Virtual event** switch and then setting the start and end dates/times (**Event date and time**):

	5	Welcome John 🚷   Help   Se	ttings   Choose logout 🗸
			Exit setup
<b>Event details</b> Let's get started. First, answer these questions to help us customize your setup. You can make changes later If			Event setup Event details Restrictions and settings
needed.	ent type *	Endurance event	Registration categories Payments and installments
Event name *		Virtual Fun Run	Self-registration team setup
L	Location *	Select a saved location	Self-edit setup Form questions
Virt	tual event		Giving
Event date a	and time *	M/d/yyyy     hh     :     mm     :     \$	Additional purchases Waivers Emails sent out
Primary la	anguage *	Select a language  Primary language value cannot be changed after step 1 has been saved.	ACTIVE.com listing Activation

After running the race, your virtual event participants can submit their results on the event's ACTIVE Results page. Prior to the start of the event, participants can see a countdown to when they can submit results:

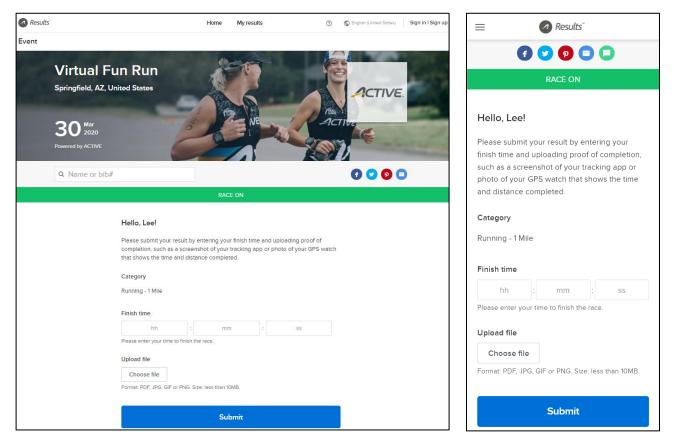


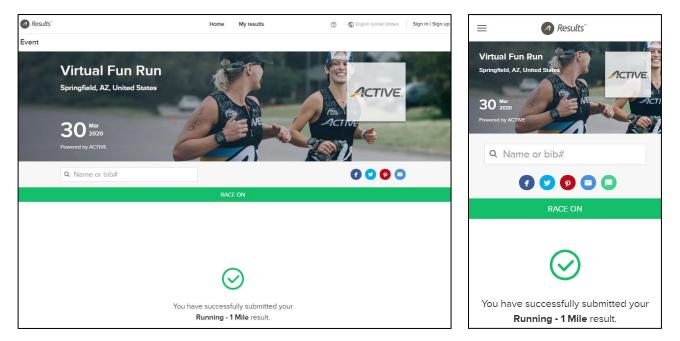
Your participants may submit their results at any time between the start and end of the event (a countdown to the deadline is displayed), by first entering their registration ID for the event:



ACTIVEnetwork.com | Product Release

Participants can then enter their **Finish time** and upload a screenshot of the result page from their timing app or GPS watch that shows the time and distance completed:





Participants may submit a replacement result by repeating the above steps; only the latest result submitted will be presented to your staff for approval after the deadline.



## **ACTIVE Network, LLC**

© 2020 ACTIVE Network, LLC, and/or its affiliates and licensors. All rights reserved. No part of this publication may be reproduced, transmitted, transcribed, stored in a retrieval system, or translated into any computer language, in any form or by any means, electronic, mechanical, magnetic, optical, chemical, manual, or otherwise, without prior written permission. You have limited permission to make hard copy or other reproductions of any machine-readable documentation for your own use, provided that each such reproduction shall carry this copyright notice. No other rights under copyright are granted without prior written permission. The document is not intended for production and is furnished "as is" without warranty of any kind. All warranties on this document are hereby disclaimed including the warranties of merchantability and fitness for a particular purpose.

#### **About ACTIVE Network, LLC**

ACTIVE Network, LLC is a technology and media company that helps millions of people find and register for things to do and helps organizations increase participation in their activities and events.

For more information about ACTIVE Network, LLC products and services, please visit ACTIVEnetwork.com.

ACTIVE Network, LLC 717 North Harwood Street Suite 2500 Dallas, TX 75201